

The Queen's House: Visual Guide

You can use this guide to help you choose what you want to see and do at the Queen's House.

This is the Queen's House in Greenwich.



To get inside the Queen's House you need to go around the side of the house.

A member of staff will ask to see your prebooked ticket. This might be printed or on a phone.


You may need to queue to come inside.




There are lots of things to see in the Queen's House.

The Queen's House is open Wednesday to Sunday.
On weekdays it opens at 10:30am.

Wednesday	Thursday	Friday
	Th D	F




On weekdays, the Queen's House closes at 4:00pm.




On weekends the Queen's House opens at 10:00am.

Saturday	Sunday
Sa	SU



On weekends, the Queen's House closes at 5:00pm.



When you get to the Queen's House, you will be welcomed by a member of staff.

Staff wear:



Purple shirts



Black shirts



or Blue shirts



Everyone who works at the Queen's House wears a badge!

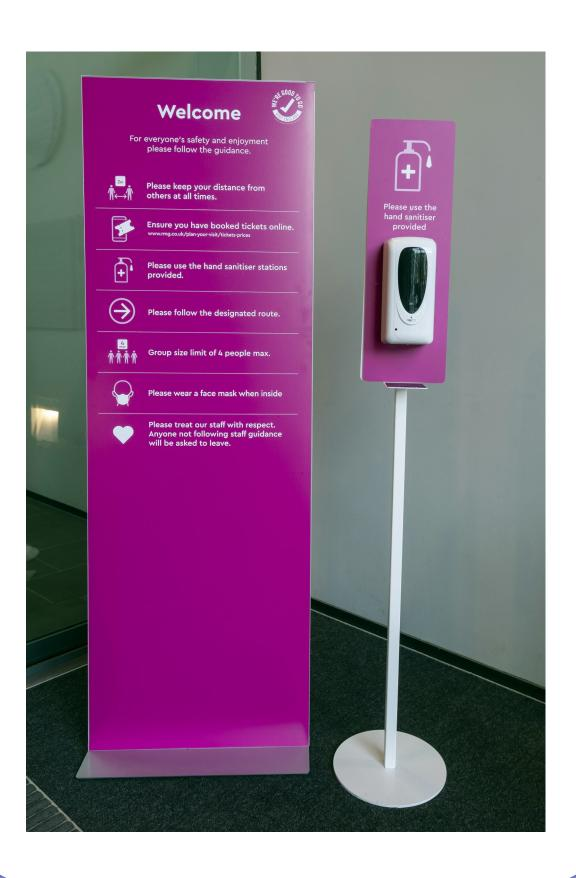
Staff might be wearing a face mask or face shield. Some staff might not be wearing either.

If you are over 11 years old and not exempt, you will need to wear a face covering.

If you are exempt, you will not need to wear a face covering.



You will find hand sanitising stations around the Queen's House. You can use these to keep your hands clean.



There is a one-way system in place at the Queen's House. This means you need to follow the signs to take you around the House.



When you get inside you will walk through this room. The film will not be playing.



When you have finished exploring, you can go upstairs to the Ground Floor.

To get there you can use the stairs or the lift.



On the ground floor you can visit:



The Great Hall

On the first floor of the Queen's House you can explore the rooms that were once the bedrooms and the presence chambers for the King and Queen.

The King's rooms that you will see are:



The King's Presence Chamber



The King's Anteroom



The King's Privy Chamber



The King's Antechamber



The King's Bedchamber



The Writing Closet



The King's Closet



The King's Outer Closet

The Queen's rooms that you will see are:



The Queen's Presence Cham-



The Queen's Anteroom



The Queen's Privy Chamber



The Queen's Antechamber



The Queen's Bedchamber

To see the Armada Portrait, go to the Queen's Presence Chamber.





There are two Queen's Closet's that you can visit.

You can also visit the Bridge room on this floor.



To go downstairs you will use the Tulip Stairs.

These are spiral stairs.



This is the Undercroft. Here you can:



Visit the shop



Go to the toilet

Useful places

The toilets

By the entrance to the Queen's House, in the Undercroft

Only one person can go inside at a time, so you might have to queue.



The lift

By the Armada restoration film

Going up past the Headmaster's Study and the Queen's Anteroom



Useful information

If you would like to sit down

You can find seats around the Queen's

House.

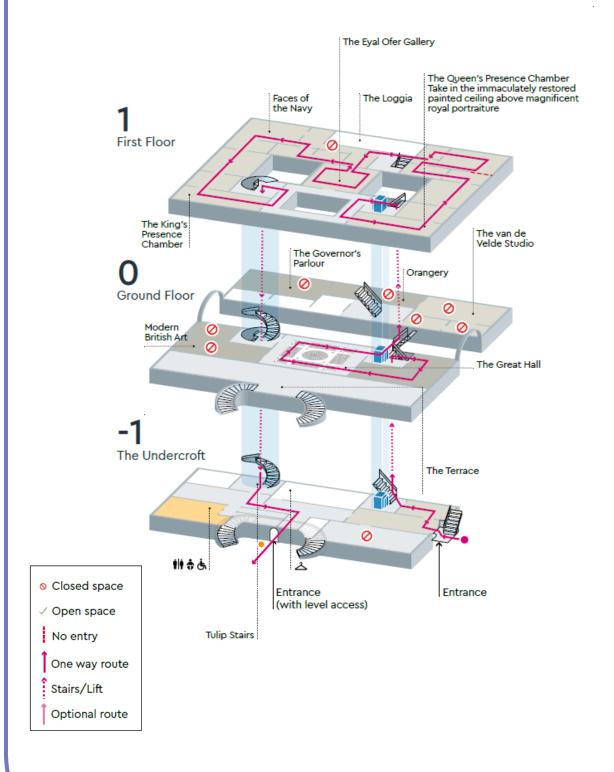


If you find the Queen's House too noisy

You can borrow ear defenders from the Welcome Desks.



This is a map of the Queen's House.



If you need help finding your way, you can ask a member of staff for help.

If you have any questions then you can speak to a member of staff.

The Ticket Bookings office is open 9am-4pm, Monday-Friday:

Tel: +44 (0)20 8312 6608 | Email: bookings@rmg.co.uk