

The National Maritime Museum: Visual Guide

This guide has been created to help visitors understand the changes put in place to ensure social distancing.

You can use this guide to help you choose what you want to see and do at the National Maritime Museum.

This is the National Maritime Museum in Greenwich.



You can enter the Museum from Romney Road. You will need to pre-book your free ticket.


You may need to queue to come inside.




There are lots of things to see and do at the Museum.

The Museum is open everyday.

The Museum opens at 10am.



The Museum closes at 5:00pm.



When you come inside you will need to show your ticket. This might be on a phone or a printed piece of paper.

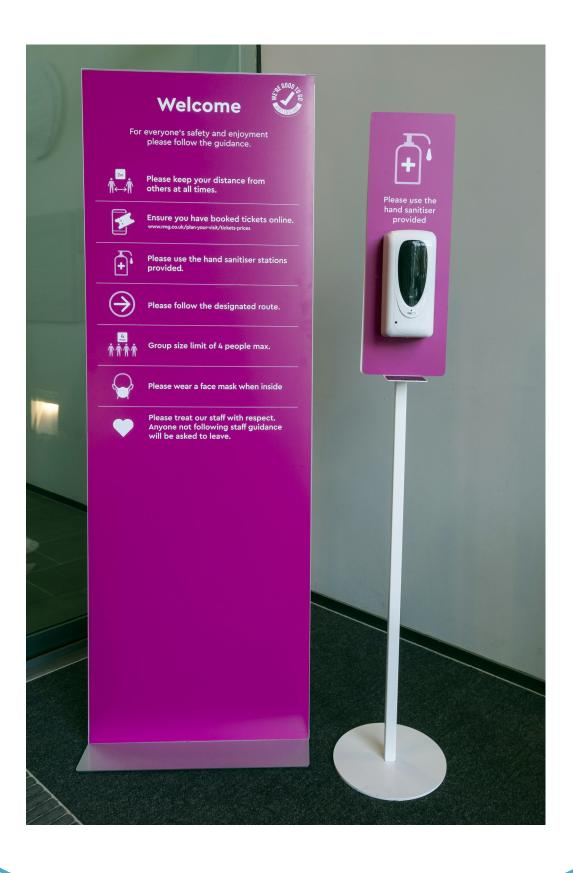


Staff might be wearing a face mask or face shield. Some staff might not be wearing either.

If you are over 11 years old and not exempt, you will be asked to wear a face covering.

If you are exempt, you will not need to wear a face covering.

You will find hand sanitising stations around the Museum. You can use these to keep your hands clean.



When you arrive you can pick up a trail from the Play and Explore trolley to help you explore the galleries!



When you come inside, you will pass the visitor toilets.
There are also other toilets around the Museum.



At the National Maritime Museum, you can play:



You can play in the AHOY gallery on the Ground Floor



You can play in the All Hands gallery on level 2



You can play on the Great Map on level 1



You can play on the Bridge on level

If you need something to eat at the National Maritime Museum:



You can eat (including picnics) in the Great Map Café on level 1.



You can eat in the Parkside Café on the ground floor.



You can eat in the Terrace Café on level 1.



You can eat in the park

On the ground floor of the Museum you can see:



The Voyagers gallery



The Maritime London gallery



Exposure: Lives at Sea



The Turner gallery



The Figureheads



Prince Frederick's Barge

On the Level 1 of the Museum you can see:



Sea Things



Pacific Encounters



Atlantic Worlds



Traders



Baltic Exchange Memorial Glass



The Great Map

To go down a level, to the Ground floor, you can use the lifts and stairs.

On Level 2 of the Museum you can see:



Polar Worlds



Tudor and Stuart Seafarers



Nelson, Navy, Nation

If you want to go somewhere quiet you can:



Go to the Voyagers Gallery on the ground floor

Or you can speak to a member of staff who will help you.

Useful places

The toilets

At both entrances to the Museum.

Behind Baltic Glass on level 1.

Behind All Hands on level 2.



The Changing Places Facility

By the Parkside entrance. You will need to walk through the shop.

There is no key required to use this facility.

Please bring your own sling.



The lifts

By the AHOY gallery

Going up past the Great Map ad Polar Worlds.

By the Figureheads

Going up past Sea Things, Atlantic Worlds and Tudor and Stuart Seafarers.

By the hanging lanterns and photography gallery

Going up past Traders and Forgotten Fighters



Useful information

If you would like to sit down
You can find seats in galleries
and around the Museum.
Please leave space between
you and other people to help
with social distancing.



If you find the Museum too noisy You can borrow ear defenders from either of the Welcome Desks.



You can download a sensory map of the National Maritime Museum from the website: https://www.rmg.co.uk/plan-your-visit/facilities-access

If you need help from a member of staff you can look for:



Someone in a purple shirt



Someone in a blue shirt



Someone in a black shirt



Everyone who works at the Museum wears a badge!

